

Compact VRV IV heat pumps for residential and light commercial applications

Why choose Daikin VRV IV S-series?

You can install highly efficient, reliable Daikin air conditioning VRV systems in the most restricted locations because these outdoor units are invisible from street level.



Compact

- ✓ Unique VRV outdoor solution
- ✓ Compact units with a small footprint integrate seamlessly into surrounding architecture
- ▼ Total flexibility for any location or type of property due to the unlimited possibilities of our of solutions
- ✓ Ideal for built-up areas where outdoor space is limited as the unit is easy to hide
- ✓ Outdoor air conditioning units can now be fitted where this was previously not an option
- ✓ Easy to comply with planning regulations, the best solution for urban locations such as homes, banks, shops or almost and any other application you can think of

Daikin VRV efficiency, comfort and control

- ✓ Highest seasonal efficiency rating in their class (ESEER), reducing energy, costs and CO₂ emissions
- ✓ Unique Variable Refrigerant Temperature eliminates cold draughts and continuously adjusts unit operation to the actual conditions, maximising seasonal efficiency
- Centralised, easy to use controls ensure optimum operation, maximising efficiency and comfort
- Energy monitoring to follow up energy use and compare different properties (for commercial properties)

Ouiet

- ✓ Highly suited to densely populated areas such as city centres thanks to their low operating sound
- ✓ Low noise modes reduce sound further to comply with inner-city noise regulations

Leading after-sales support

- Support wherever you need it, from the widest network of highly trained professionals
- ✓ Professional selection tools and excellent expert support reduce installation time, ensuring optimum operation and lower running costs
- ✓ A single point of contact, even for multiple properties in multiple countries

Flexible installation

- ✓ Lightweight units reduce installation time and effort
- ✓ Compact units extend the installation options

VRV IV S-series

Keep a low profile

VRV IV S-series units are an ideal solution when outdoor space is restricted because they are easy to hide, thus minimising both visual and sound impact. Their design overcomes the challenges that aesthetics and regulations can impose.

Space saving

The lowest unit in the market

The VRV IV S-series compact units fit easily behind low walls because they are the lowest on the market with a height of less than 1m, including the supporting legs.

Seasonal efficiency

The VRV IV S-series units have the best seasonal efficiency in the class, reducing both energy consumption and costs.



Subtle

The Daikin VRV IV S-series units are ideal for installation on a balcony or behind a parapet as they are front blow units which eliminates the need for any ducting saving on installation costs.



Daikin VRV IV S-series compact units can be installed in a wide variety of locations and applications such as behind a parapet, yet remain entirely invisible from street level thanks to their compact dimensions.



Ideal for balcony installation

The ideal choice for a balcony installation because as the Daikin VRV IV S-series units are front blow units, the air is blown away from the balcony, minimising any turbulence and ensuring optimum operation.

On top of that the small footprint makes it the natural choice for the typically limited space available on balconies.

Standard VRV IV (top blow)




versus

VRV IV S-series







Daikin VRV IV S-series units can be installed discreetly on a balcony thanks to their compact dimensions, offering you air conditioning while being almost unnoticeable.



Total solution



Daikin Emura wall mounted unit



Fully flat cassette





Biddle air curtain



Nexura

Intelligent Touch Manager



Air handling unit ventilation

Our range of small-footprint units



4-5HP (single phase)



4-5-6HP (single and three phase)



8-10-12HP (three phase)

A wide range, big on features

They may be discreet, but Daikin VRV IV S-series units stand out when it comes to benefits they deliver. They provide the perfect indoor climate, while remaining totally discreet from the outside. If you need efficient and effective air conditioning from a completely unnoticeable unit, look no further.

- ▼ A wide range of stylish residential and commercial indoor units can be connected
- ▼ A total air conditioning solution integrating air handling units and/or air curtains
- Complete reliability thanks to refrigerant-cooled PCB
- Suitable for bigger projects of up to 150 to 200 m²
- ✓ Light weight unit (down to 88kg) is easy to install and handle
- A perfect match for any application thanks to the wide range of small-footprint units



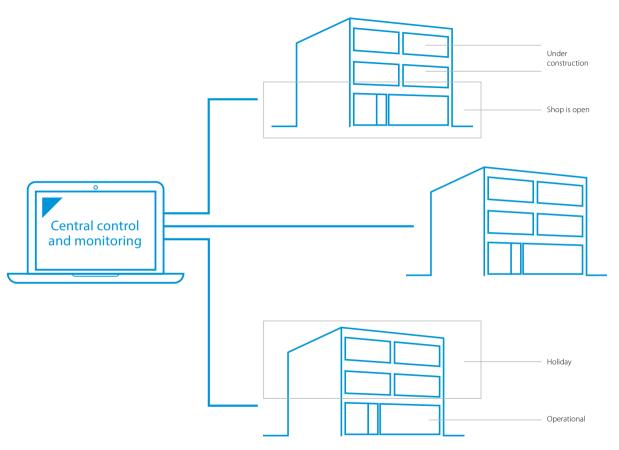




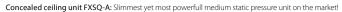
A true VRV IV

- ✓ Unique Variable Refrigerant Temperature for maximum customised comfort, efficiency and intelligent control tailored to your individual needs
- ✓ Control individual areas of your property for maximum efficiency
- ✓ Zone by zone installation tailored to the needs of the building
- ✓ Multiple systems can be configured and controlled consistently from a central location
- ✓ VRV configurator for quick and easy commissioning of one or multiple systems

Zone by zone installation



Control of individual areas





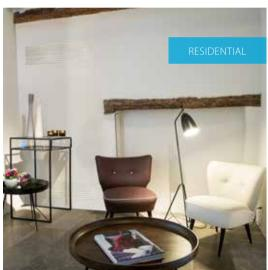
Round flow cassette FXFQ-A: 360° air discharge for optimum efficiency and comfort



Daikin Emura FTXG-LW/LS:
A unique design unit for rooms with no false ceilings, nor free floor space



RESIDENTIAL



Concealed floor standing unit FXNQ-A: Fully concealed in the wall

Fully flat cassette FXZQ-A: Unique design that integrates fully flat into the ceiling

Specifications

Outdoor unit			RXYSCQ-	4TV1	5TV1					
Capacity range			НР	4	5					
Cooling capacity		Nom.	kW	12.1	14.0					
Heating capacity		Nom.	kW	12.1	14.0					
		Max.	kW	14.2	16.0					
Power input - 50Hz	Cooling	Nom.	kW	3.43	4.26					
	Heating	Nom. / Max.	kW	3.18 / 4.14	3.91 / 5.00					
EER				3.53	3.29					
COP		Nom. / Max.		3.81 / 3.43	3.58 / 3.20					
Maximum number of connectable indoor units				8 ⁽¹⁾ /8 ⁽²⁾	10 (1) / 9 (2)					
Indoor index connection		Min. / Nom. / Max.		50 / 100 / 130	62.5 / 125 / 162.5					
Dimensions	Unit	Height x Width x Depth	mm	823 x 9	40 x 460					
Weight	Unit		kg	8	38					
Fan - Air flow rate	Cooling	Nom.	m³/min		-					
Sound power level	Cooling	Nom.	dBA	68	69					
Sound pressure level	Cooling	Nom.	dBA	51	52					
Operation range	Cooling	Min. / Max.	°CDB	-5	/ 43					
	Heating	Min. / Max.	°CWB	-20	/ 15.5					
Refrigerant	Type / GWP			R-410A	/ 2,087.5					
	Charge		Kg / TCO2eq	3.7	/7.7					
Piping connections	Liquid	OD	mm	9	.52					
	Gas	OD	mm	1:	5.9					
	Total piping length	System Actual	m	300 (1)	/ 140 ⁽²⁾					
Power supply	Phase / Frequency / Voltage		Hz/V	1~/50	1~ / 50 / 220-240					
Current - 50Hz	Maximum fuse amps (MFA)		Α		32					

(1) in case VRV indoor units are connected, (2) in case RA indoor units are connected

Contains preliminary data

Specifications

Outdoor unit			RXYSQ-	4TV1	5TV1	6TV1	4TY1	5TY1	6TY1	8TY1	10TY1	12TY1
Capacity range			HP	4	5	6	4	5	6	8	10	12
Cooling capacity		Nom.	kW	12.1	14.0	15.5	12.1	14.0	15.5	22.4	28	33.5
Heating capacity		Nom.	kW	12.1	14.0	15.5	12.1	14.0	15.5	22.4	28	33.5
		Max.	kW	14.2	16.0	18.0	14.2	16.0	18.0	25.0	31.5	37.5
Power input - 50Hz	Cooling	Nom.	kW	3.03	3.73	4.56	3.03	3.73	4.56	6.12	8.24	10.2
	Heating	Nom.	kW	2.68	3.27	3.97	2.68	3.27	3.97	5.20	6.60	8.19
		Max.		3.43	4.09	5.25	3.43	4.09	5.25	6.22	8.33	10.2
EER				4.00	3.75	3.40	4.00	3.75	3.40	3.66	3.40	3.30
COP		Nom.		4.52	4.28	3.90	4.52	4.28	3.90	4.31	4.24	4.09
		Max.		4.14	3.91	3.43	4.14	3.91	3.43	4.02	3.78	3.66
Maximum number of connectable indoor units				8(1) / 8(2)	10 ⁽¹⁾ /9 ⁽²⁾	12(1) / 9(2)	8(1) / 8(2)	10 (1) / 9 (2)	12 (1) / 9 (2)	17 ⁽¹⁾ / TBC ⁽²⁾	21 ⁽¹⁾ / TBC ⁽²⁾	26 ⁽¹⁾ / TBC ⁽²⁾
		Min.		50	62.5	70	50	62.5	70	100	125	150
Indoor index connection		Nom.		100	125	140	100	125	140	200	250	300
		Max.		130	162.5	182	130	162.5	182	260	325	390
Dimensions				1,345 1,430 1,615								515
	Unit	Height x Width x Depth	mm	900					940	940		
				320 320 460						50		
Weight	Unit		kg	105 145 165					170			
Fan - Air flow rate	Cooling	Nom.	m³/min									
Operation range	Cooling	Min. / Max.	°CDB						-5 / 52			
	Heating	Min. / Max.	°CWB					-20 / 15.5				
Sound power level	Cooling	Nom.	dBA	70	71	72	70	71	72	73	74	76
Sound pressure level	Cooling	Nom.	dBA	53	54	54	53	54	54	55	55	57
Refrigerant	Type / GWP			R-410A / 2,087.5					,	,		
	Charge		Kg / TCO2eq		TBC 4.5/9.3 7/14.6					8 / 16.7		
Piping connections	Liquid	OD	mm	9.52					12.7			
	Gas	OD	mm	15	5.9	19.1	19.1 15.9 19.1 22			22.2	25.4	
	Total piping length	System Actual	m	300 (1) / 140 (2)								
Power supply	Phase / Frequency / Voltage		Hz/V	1~/50/220-240 3~/50/			380-415					
Current - 50Hz	Maximum fuse amps (MFA)		Α	32 16				2	.5	32		

(1) with VRV indoor units connected, (2) with RA units connected

Contains preliminary data



Daikin Europe N.V. Naamloze Vennootschap Zandvoordestraat 300 · 8400 Oostende · Belgium · www.daikin.eu · BE 0412 120 336 · RPR Oostende (Responsible Editor)



The present publication is drawn up by way of information only and does not constitute an offer binding upon Daikin Europe N.V. Daikin Europe N.V. has compiled the content of this publication to the best of its knowledge. No express or implied warranty is given for the completeness, accuracy, reliability or fitness for particular purpose of its content and the products and services presented therein. Specifications are subject to change without prior notice. Daikin Europe N.V. explicitly rejects any liability for any direct or indirect damage, in the broadest sense, arising from or related to the use and/or interpretation of this publication. All content is copyrighted by Daikin Europe N.V.

Printed on non-chlorinated paper.